



Single fixed + motion monitor arm

# KataEX1-FM

## Single fixed + motion monitor arm



tension adjustment



grommet mount



connection sleeve



integrated tool storage



desk clamp

### Product specs

- · Finger touch dynamic height adjustment
- Recommended for worksurfaces 36.0" deep or less
- 32.2" arm extension
- 5.6" arm retraction
- +90°/-45° monitor tilt
- ±90° VESA rotation
- 4.0 lb.-20.0 lb. weight capacity
- 16.0" pole height (includes base)
- VESA 75mm/100mm quick release
- 180° lock-out feature
- · Specify a grommet mount or a desk clamp mount
- · Tension adjustment indicator for precision installation
- Each connection sleeve can accommodate up to three monitors depending on the configuration
- · Partially assembled for quick installation
- Integrated cord management
- Integrated tool holder
- Meets or exceeds ANSI/BIFMA x5.5 guidelines
- Designed for ESI by Roger Webb Associates of London
- Warranty: 15 yr.

Model #	List price
KATAEX1-DC-FM-SLV	\$498
KATAEX1-DC-FM-BLK	\$498
KATAEX1-DC-FM-WHT	\$498
KATAEX1-GM-FM-SLV	\$498
KATAEX1-GM-FM-BLK	\$498
C KATAEX1-GM-FM-WHT	\$498
KataEX monitor arm key	Available mounting options

### F - Fixed monitor arm DC

DC - Desk clamp

GM - Grommet mount

- M Motion monitor arm
- S Slider mount

### KataEX for every need

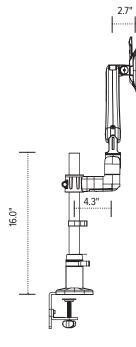
- As workstation needs change, so can the KataEX configurations. Additional components sold separately
- Benching system mount(s) available

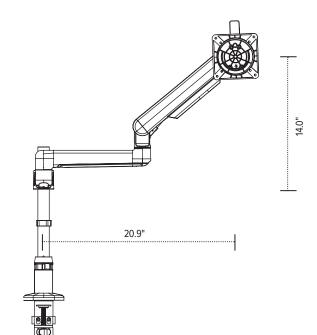
Call our Customer Service Department for compatibility and pricing for custom configurations.



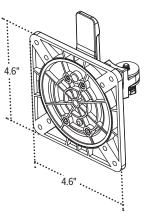
## KataEX1-FM

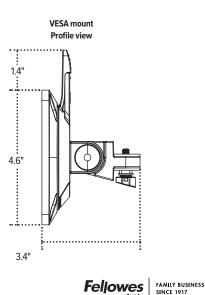
Single fixed + motion monitor arm





VESA plate





Base

