esi





Single fixed + fixed monitor arm

KataEX1-FF

Single fixed + fixed monitor arm

esi



tension adjustment



grommet mount



connection sleeve



integrated tool storage



desk clamp

Product specs

- Manual height adjustment
- Recommended for worksurfaces 36.0" deep or less
- 31.7" arm extension
- 7.1" arm retraction
- +90°/-45° monitor tilt
- ±90° VESA rotation
- Up to 20.0 lb. weight capacity
- 16.0" pole height (includes base)
- VESA 75mm/100mm quick release
- 180° lock-out feature
- · Specify a grommet mount or a desk clamp mount
- Tension adjustment indicator for precision installation
- Each connection sleeve can accommodate up to three monitors depending on the configuration
- · Partially assembled for quick installation
- · Integrated cord management
- · Integrated tool holder
- Meets or exceeds ANSI/BIFMA x5.5 guidelines
- Designed for ESI by Roger Webb Associates of London
- Warranty: 15 yr.

Model #	List price
KATAEX1-DC-FF-SLV	\$461
KATAEX1-DC-FF-BLK	\$461
◯ KATAEX1-DC-FF-WHT	\$461
KATAEX1-GM-FF-SLV	\$461
KATAEX1-GM-FF-BLK	\$461
KATAEX1-GM-FF-WHT	\$461
KataEX monitor arm key	Available mounting options
F - Fixed monitor arm	DC - Desk clamp

- M Motion monitor arm
 - GM Grommet mount
- S Slider mount

KataEX for every need

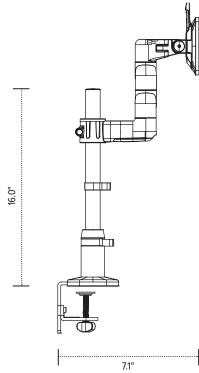
- As workstation needs change, so can the KataEX configurations. Additional components sold separately
- Benching system mount(s) available

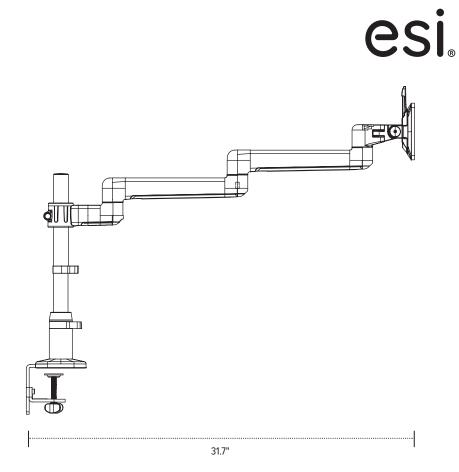
Call our Customer Service Department for compatibility and pricing for custom configurations.



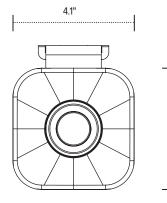
KataEX1-FF

Single fixed + fixed monitor arm

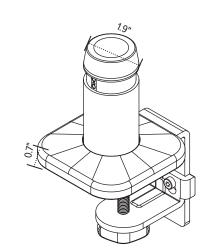




Base

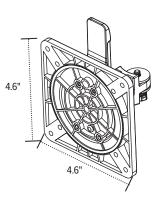


4.1"

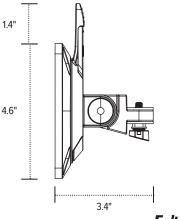


Base

VESA plate



VESA mount Profile view



Fellowes FAMILY BUSINESS SINCE 1917